





WALL MOUNTED UNITS

Daikin's wall mounted units are a natural choice for those wanting the comfort of unit that blends with its surroundings.

The design of the unit also allows for easy cleaning – the smooth surfaces can be simply wiped clean.

Daikin's air purifying filters and innovative airflow systems enable filtered air to flow to every corner of the room.

- Reverse cycle (heating & cooling) or cooling-only models
- 24hr, 7 day on/off timer
- Energy efficient
- Quiet operation
- Range from 2kW-9.4kW

FLOOR STANDING UNITS

Daikin's floor standing units are compact and ideal for anyone wanting the convenience and access of positioning their unit closer to the floor. They can even be semi-recessed into the wall or in an unused fireplace.

The units use either top, or top and bottom discharge vents to distribute air evenly through the room.

- Reverse cycle (heating & cooling)
- Energy efficient
- Quiet operation
- Standby power function
- Range from 2.5kW-7.1kW



with an air-purifying filter. Most of these

split systems are fitted with a more

Air-Purifying filter. These filters not

only trap most microscopic airborne

particles, but also assist to decompose

odours, absorb and deactivate bacteria

DAIKIN AIR PURIFIERS A SENSITIVE, SMART CHOICE



A Daikin air purifier improves the quality A Daikin air purifier is ideal if you suffer

and the Asthma Foundation New

Zealand introduced the Sensitive Choice®

program to help people identify products that are better suited for people with

asthma and allergies. They chose Daikin

as the only split system air conditioner

authorised to display the Sensitive Choice

butterfly symbol.

butterfly symbol.

AIR PURIFIER FILTERS

1. Prefilter

and viruses.

- 2. Streamer discharge unit
- 3. Plasma ionizer
- 4. Electrostatic dust collection filter
- 5. Titanium apatite photocatalytic filter
- 6. Deodorising catalyst filter



Daikin Split System air conditioners have advanced air-purifying filters that may help to reduce some of the triggers advanced Titanium Apatite Photocatalytic that affect people with asthma and allergies and help to provide a cleaner and healthier indoor environment.





LCD WIRELESS REMOTE

This remote controller puts superior comfort

at your fingertips. Frequently used buttons

are instantly accessible while other buttons

are under the cover of the remote. A large

liquid crystal display panel makes it easy

to read the settings and the on/off button

has a raised dot so that you can feel it in

CONTROLLER



CONTROLLERS

BACKLIT WIRELESS REMOTE CONTROLLER

This remote controller with a backlit liquid crystal display and luminescent control buttons*, also features a built-in weekly time clock that can be programmed to suit your personal lifestyle with up to four actions per day of the week.

This advanced controller not only allows you to program on/off time, but also the desired temperature. Furthermore, the copy function enables any daily program to be replicated on any other day or days as required.

Applicable to FVXS, FTXS and FTKS ranges.

Applicable to FTYN, FTN ranges.

the dark.

URURU SARARA 7 REMOTE CONTROLLER

The Ururu Sarara 7 comes with a user-friendly remote control that clearly and legibly displays the various functions including room humidity level and temperature setting.

Applicable to FTXZ range.

^{*4} control buttons on the top panel of the Backlit Wireless Remote Controller are luminescent.

	FLOOR STANDING UNIT		WALL MOUNTED UNIT	/ALL MOUNTED UNIT		
FEATURES CHECKLIST	INVERTER	INV	ERTER	HYBRID		
Reverse Cycle (heating & cooling)	FVXS25K FVXS35L FVXS50L FVXS60L FVXS71L	FTXZ25N FTXZ35N FTXZ50N	FTXS20L FTXS25L FTXS35L FTXS46L FTXS50L FTXS60L FTXS71L FTXS85L FTXS95L	FTYN25K FTYN35KA		
Cooling Only			FTKS20L FTKS25L FTKS35L FTKS46L FTKS50L FTKS60L FTKS71L	FTN25K FTN35KA		
	\checkmark	✓	✓			
PAM control	✓		✓	✓		
Standby Power Function	✓	✓	✓	✓		
Power-Airflow Dual Flaps		✓	✓	✓		
Wide-Angle Louvres	✓	✓	✓	✓		
Vertical Auto-Swing (up and down)	✓	✓	✓	✓		
Horizontal Auto-Swing (left and right)		✓	✓	✓		
3-D Airflow		✓	✓	✓		
Circulation Airflow		✓				
Breeze Airflow		✓				
Comfortable Mode		✓	✓	✓		
Indoor Unit Quiet Operation	✓	✓	✓	✓		
Outdoor Unit Quiet Operation	✓	✓	✓			
Intelligent Eye		✓	✓	✓		
Automatic Operation	✓	✓	√ *	√*		
Program Dry Function	√		✓	✓		
Auto Fan Speed	√	✓	✓	✓		
Hot Start	✓	✓	√ *	√*		
Titanium Apatite Photocatalytic Air-Purifying Filter	✓	✓	✓	✓		
Air-Purifying Filter	✓	✓	✓	✓		
Wipe Clean	✓	✓	✓	✓		
Econo Mode	✓	✓	✓			
Powerful Operation	✓	✓	✓	✓		
(Inverter & Non Inverter) LCD Wireless Remote Control	√	√	√	✓		
Indoor Unit On/Off Switch	· ✓	·	·	· ✓		
24-Hour On/Off Timer	· ✓	✓	√ ·	✓		
Countdown Off Timer		✓				
Quick Heating Timer		✓				
Weekly Timer	✓		✓			
Night Set Mode	✓	✓	✓	✓		
Auto-Restart after Power Failure	✓	✓	✓	✓		
Self-Diagnosis with Digital Display	✓	✓	✓	✓		
Anticorrosion Treatment of	√	✓	√	√		

FEATURES & BENEFITS*

SUPERIOR COMFORT

Program Dry Function. The system reduces humidity in the room while maintaining the temperature as much as possible. It automatically controls temperature and airflow rate and will switch into cooling mode if the room temperature increases too much.

Indoor Unit Quiet Operation Function. ound levels are reduced by 2-3 decibels (dB) from the low fan speed for quieter heating and cooling.*3

Outdoor Unit Quiet Operation Function.

Outdoor unit sound levels can be reduced by 3dB when quieter operation is needed.**

Auto Fan Speed. To reduce operating noise, the fan speed is automatically controlled by the micro-processor to suit the thermostat setting and prevailing room temperature.

Automatic Operation (reverse cycle only).

For year-round comfort, this function allows the unit to automatically switch between heating and cooling modes as required.

Inverter Powerful Operation. Pushing the POWERFUL button on the remote control gives you a boost in cooling and heating power for a 20-minute period, even if the unit is already operating at high capacity.

COMFORTABLE AIRFLOW

Comfortable Mode. The new flap changes the delivery angle to horizontal for cooling and vertical for heating operation, to prevent cold or warm air from blowing directly onto your body.

3-D Airflow. Combines vertical and horizontal auto-swing to circulate cool/warm air to the corners of large spaces.

Hot Start. When heating commences, or when changing from cooling to heating, airflow doesn't start until the air is warm, preventing cold draughts.

HEALTHY AND CLEAN

Air-Purifying Filter. The air-purifying filter and titanium apatite photocatalytic deodorizing filter trap most microscopic particles, decompose odours and help absorb and deactivate bacteria and viruses to purify the air in your room.

Wipe Clean The panels of the air conditioner can be cleaned with a cloth across the smooth surface.

ECONOMICAL

Intelligent Eye. This is an infrared motion sensor with the ability to sense movement in the room. When you are in the room, the air conditioner operates normally. If no activity is detected in a room for more than 20 minutes the air conditioner automatically changes to an energy-efficient operation.

Econo Mode. This function allows you to reduce the peak power consumption of the air conditioner. Econo Mode is useful in preventing nuisance tripping when you have multiple major electrical appliances operating simultaneously. It works by reducing the maximum speed that the compressor in the outdoor unit is allowed to operate at and therefore will also reduce the maximum noise level of the outdoor unit.**

Night Set Mode. Through the use of the 'Timer-OFF Circuit', the preset room temperature gently rises in cooling or falls in heating before the unit stops. This energy efficient feature allows you to sleep comfortably without feeling a sudden change in the room temperature.

Standby Power Function. When the air conditioner is not in use, the standby power function turns off power supply to the outdoor unit and sets the indoor unit into standby electricity saving mode, reducing energy consumption.

CONVENIENT

24-Hour On/Off Timer. The timer can be preset to start and stop the air conditioner at any time within a 24-hour period. Once the times are set, the air conditioner can be operated for a period by simply pressing the ON or OFF timer buttons.

Weekly Timer. This function makes it easy to enter up to four settings per day for each day of the week. It not only allows you to program on and off time, but also the desired temperature.

EASY TO OPERATE

Self-Diagnosis. In the unlikely event that a problem develops with the unit, malfunction codes can be displayed on the liquid crystal panel of the remote control for fast and easy fault diagnosis.

Auto-Restart. The unit memorises the operation mode, airflow and temperature settings. Should there be a power failure when the unit is in operation, it will automatically return to the same operating conditions when the power is restored.

PROTECTION

Anti-Corrosion. The special anti-corrosion coating on the outdoor unit heat exchanger ensures greater resistance to salt damage and atmospheric corrosion.

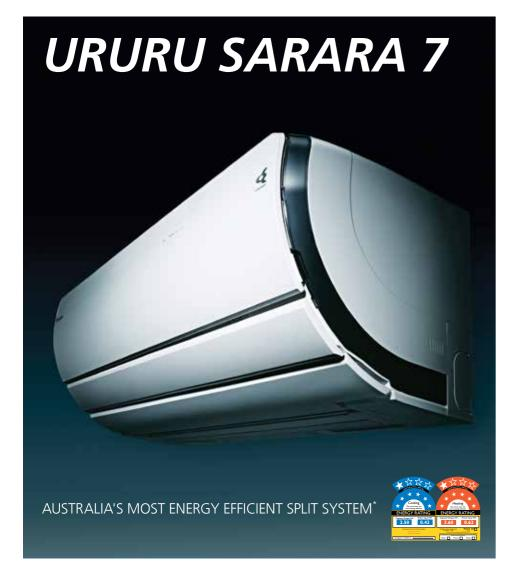
OPTIONS

Centralised Control. Centralised control of up to five systems is possible using a central control panel and an optional wiring adaptor.

External ON/OFF Control. Control of the system by an external field-supplied time clock is possible with an optional wiring adaptor PCB

^{*} Not all features available on all models. Please refer to checklist on page 4

^{**} Reducing noise will reduce capacity slightly.



HUMIDIFICATION

Homogeneous indoor air quality

Humidification is created by absorbing moisture from the outdoor air. Humidified outdoor air streams into the indoor unit and is evenly distributed throughout the indoor areas. Apart from enhancing the feeling of warmth, extra humidity reduces the feeling of dry skin.

DEHUMIDIFICATION

Without a drop in temperature

During summer, a high degree of ambient air humidity, even at moderate temperatures can make a room feel hot and stuffy. Through the unique design of the indoor heat exchanger, Ururu Sarara 7's dehumidification system reduces indoor humidity, without affecting the room temperature. This will particularly benefit people sensitive to the cold.

VENTILATION

Filtered outside air, even with closed windows

Unlike a conventional air conditioner, Ururu Sarara 7 can fill a 26 m^2 room with filtered outside

air in under two hours. Furthermore, incoming air is brought to the same temperature as the pre-set indoor temperature to maintain optimum comfort for room occupants. The supply air fan is located in the outdoor unit, which minimises indoor noise.

IMPROVED INDOOR ENVIRONMENT

More comfortable air

A 'natural breeze' mode oscillates the airflow direction and speed to replicate a natural breeze for improved comfort. The 'comfort sleep' mode adapts the temperature fluctuations to those that the body naturally experiences during the night for a better, more comfortable sleep.

The intelligent eye further improves comfort levels by detecting movement and diverting airflow away from occupants to prevent cold drafts.

FLASH STREAMER FILTRATION

Non-stop purified air, self cleaning filter

An electron discharge activates oxygen and nitrogen molecules, making them capable

THE AIR CONDITIONER THAT COOLS, HEATS, HUMIDIFIES, DEHUMIDIFIES, PURIFIES & VENTILATES

Modern air conditioners not only cool, but heat the air as well. You can adjust the temperature in your home all year round with one system. But there can be more than just pleasant temperature needed to enjoy a comfortable indoor climate. Precise adjustment of both the humidity level and ventilation in a room is also important, however this has not been possible with conventional air conditioners.

Daikin's new and improved Ururu
Sarara 7 split system air conditioning
system can humidify and dehumidify,
ventilate and purify the indoor air – all
at the same time. The ideal solution
for ideal living comfort in all seasons.
Perfect, just the way you like it.

of oxidative bacteria decomposition and the elimination of chemicals and allergens from the air. A self-cleaning filter also helps improve performance and reduce power consumption.

COANDA AIRFLOW

Enhanced airflow for up to 12 metres

Advanced louvre design uses the Coanda Effect to steam air upwards along the ceiling for a longer reach of up to 12 metres. Coanda airflow also helps create a circular airflow for more even, efficient temperature distribution.

INDUSTRY LEADING EFFICIENCY

Australia 's first 7-star air conditioner

Thanks to the use of R32 refrigerant and cutting edge technology including redesigned indoor fan rotors, R32 optimised components and the industry's first 5-row coil, Ururu Sarara 7 delivers industry leading energy efficiency with EER of 5.95 and COP of 5.81.



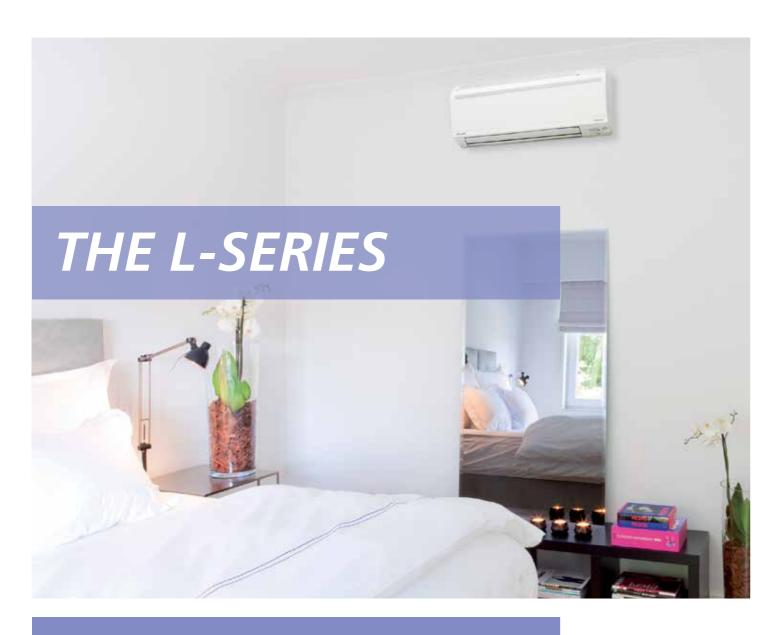




Reverse Cycle

INDOOR UNIT		FTXZ25NV1B	FTXZ35NV1B	FTXZ50NV1B
OUTDOOR UNIT		RXZ25NV1B	RXZ35NV1B	RXZ50NV1B
D. 16 3	Cool (kW)	2.5	3.5	5.0
Rated Capacity	Heat (kW)	3.6	5.0	6.3
Cool (kW) Heat (kW) Capacity Range Cool (kW) Heat (kW) Heat (kW) Cool (kW) Heat (kW) Heat (kW) Cool (kW) Heat (kW) Cool (l/s) Heat (l/s) Indoor Fan Speeds Cool Heat Cool (kW) Heat (l/s) Heat (l/s) Cool Heat Cool Heat Cool Heat Cool Heat Cool Heat Cool Heat Cool/Heat Cool/Heat Cool/Heat A.E.E.R./A.C.O.P. Cool/Heat Cool/Heat Cool Max Pipe Length Max Pipe Length Max Level Difference Cool Cool Cool Cool Cool Cool Cool Co	Cool (kW)	0.6-3.9	0.6-5.3	0.6-5.8
Capacity Range	Heat (kW)	0.6-7.5	0.6-9.0	0.6-9.4
Indeed Aidless Date (Hi)	Cool (I/s)	177	203	250
indoor Airilow Rate (Hi)	Heat (I/s)	195	221	240
Indoor Fan Speeds			0.6-5.3 0.6-9.0 0.6-9.0 0.6-9.4 203 221 240 5 steps, quiet and automatic ★★★★ ★★★★★ White 1 phase, 220-240 50Hz 0.68 1.18 0.99 1.37 5.15/5.05 4.24/4.60 5.12/5.03 4.23/4.59 295 x 798 x 372 300 693 x 795 x 300 693 x 795 x 300 15 50 Hermetically sealed swing type R32 R32 10 10 8 8 6.4 9.5 -10 to 43 -20 to 18 42 / 19 47 / 23	
5 1 1 1/6 P.C	Cool	****	****	***
Energy Label/ Star Ratings	Heat	****	****	****
Front Panel Colour		White	White	White
Power Supply			1 phase, 220-240 50Hz	
D (D-+1)	Cool (kW)	0.42	0.68	1.18
Power Input (Rated)	Heat (kW)	0.62	0.99	1.37
E.E.R./C.O.P.	Cool/Heat	5.95/5.81	5.15/5.05	4.24/4.60
A.E.E.R./A.C.O.P.	Cool/Heat	5.90/5.77	5.12/5.03	4.23/4.59
D: (1, W, D)	Indoor (mm)	295 x 798 x 372	295 x 798 x 372	295 x 798 x 372
Dimensions (HXWXD)	Outdoor (mm)	693 x 795 x 300	693 x 795 x 300	693 x 795 x 300
w I.	Indoor (kg)	15	15	15
vveignt	Outdoor (kg)	50	50	50
Compressor Type			Hermetically sealed swing type	
Refrigerant Type		R32	R32	R32
Max Pipe Length	(m)	10	10	10
Max Level Difference	(m)	8	8	8
	Liquid (mm)	6.4	6.4	6.4
Pipe Sizes	Gas (mm)	9.5	9.5	9.5
Outdoor Operating Range	Cool (°CDB)	-10 to 43	-10 to 43	-10 to 43
(outdoor temp)	Heat (°CWB)	-20 to 18	-20 to 18	-20 to 18
Indoor Sound Level	Cool (dBA)	38 / 19	42 / 19	47 / 23
(H/SL)	Heat (dBA)	39 / 19	42 / 19	44 / 24
	Cool (dBA)	46	48	49
Outdoor Sound Level (H/L)	Heat (dBA)	46	48	50
EPA Sound Power Level	Outdoor (dBA)	59	61	63

 \bigstar = 1 star \bigstar = 1/2 star



HIGH ENERGY EFFICIENCY SPLIT SYSTEMS

With its advanced and innovative technology, Daikin L-series split systems have many economical features, and one of the largest ranges available offering reliable and flexible solutions to suit any room. Features include:

- A new inverter **DC Motor** which shortens the system start-up time, enabling the desired room temperature to be reached quicker and constantly maintained, minimising temperature fluctuations and providing greater efficiency.
- ① **Standby Power Function** to reduce energy consumption when not in use
- **© Econo Mode Function** allows you to reduce the peak power consumption of the air conditioner.
- Intelligent Eye feature, which is an infrared sensor that reduces power consumption when no activity is detected in a room for more than 20 minutes (FTXS & FTKS models only).
- Comfort Airflow Mode and 3-D Airflow provide a "draught free" room.
- Hot Start and Automatic Defrost Function to deliver optimal heating performance.
- Night Quiet Mode and Quiet Indoor Operation.



Approved by the National Asthma Council Australia's Sensitive Choice program

Daikin's L-Series Split
Systems combine the
air-purifying filters
with a titanium apatite
photocatalytic deodorizing
filter to trap most
microscopic particles,
decompose odours and
help absorb and deactivate
bacteria and viruses







WALL MOUNTED INVERTER Cooling Only

L-Series

								CITCS
INDOOR UNIT		FTKS20LVMA	FTKS25LVMA	FTKS35LVMA	FTKS46LVMA	FTKS50LVMA	FTKS60LVMA	FTKS71LVMA
OUTDOOR UNIT		RKS20LVMA	RKS25LVMA	RKS35LVMA	RKS46LVMA	RKS50LVMA	RKS60LVMA	RKS71LVMA
Rated Capacity	Cool (kW)	2.0	2.5	3.5	4.6	5.0	6.0	7.1
Capacity Range	Cool (kW)	1.3-2.8	1.3-3.2	1.4-4.0	1.7-5.3	1.7-6.0	1.7-6.7	2.3-8.5
Indoor Airflow Rate (Hi)	Cool (I/s)	162	177	188	203	305	320	352
Indoor Fan Speeds			5 steps, quiet and automatic					
Energy Label/ Star Ratings	Cool	****	****	***	***	***	***	**
Front Panel Colour		White	White	White	White	White	White	White
Power Supply				1 p	hase, 220-240, 5	0Hz		
Power Input (Rated)	Cool (kW)	0.45	0.54	0.91	1.25	1.32	1.69	2.08
E.E.R.	Cool	4.44	4.63	3.85	3.68	3.79	3.55	3.41
A.E.E.R.	Cool	4.37	4.56	3.82	3.66	3.77	3.53	3.40
Dimensions	Indoor (mm)	295x800x215	295x800x215	295x800x215	295x800x215	340x1050x248	340x1050x248	340x1050x248
(HxWxD)	Outdoor (mm)	550x765x285	550x765x285	550x765x285	735x825x300	735x825x300	735x825x300	770x900x320
Majaht	Indoor (kg)	9	10	10	10	14	14	14
Weight	Outdoor (kg)	31	34	34	46	46	46	71
Compressor Type				Herme	tically Sealed Swi	ng Type		
Refrigerant Type		R410A	R410A	R410A	R410A	R410A	R410A	R410A
Max Pipe Length	(m)	20	20	20	30	30	30	30
Max Level Difference	(m)	15	15	15	20	20	20	20
	Liquid (mm)	6.4	6.4	6.4	6.4	6.4	6.4	9.5
Pipe Sizes	Gas (mm)	9.5	9.5	9.5	12.7	12.7	12.7	15.9
Outdoor Operating Range (outdoor temp)	Cool (°CDB)	10 to 46	10 to 46	10 to 46	10 to 46	10 to 46	10 to 46	10 to 46
Indoor Sound Level (H/SL)	Cool (dBA)	38/22	40/22	42/23	44/32	46/32	48/33	51/34
Outdoor Sound Level (H/SL)	Cool (dBA)	46/43	47/43	49/44	47/44	47/44	49/46	52/49
EPA Sound Power Level	Outdoor (dBA)	60	61	63	61	61	63	66

★= 1 star ★= 1/2 star

Please refer to notes on page 16.

WALL MOUNTED INVERTER

Reverse Cycle





INDOOR UNIT		FTXS20LVMA	FTXS25LVMA	FTXS35LVMA	FTXS46LVMA	FTXS50LVMA				
OUTDOOR UNIT		RXS20LVMA	RXS25LVMA	RXS35LVMA	RXS46LVMA	RXS50LVMA				
Rated Capacity	Cool (kW)	2.0	2.5	3.5	4.6	5.0				
Nateu Capacity	Heat (kW)	2.7	3.4	4.0	5.1	6.0				
Canacity Dangs	Cool (kW)	1.3-2.8	1.3-3.2	1.4-4.0	1.7-5.3	1.7-6.0				
Capacity Range	Heat (kW)	1.3-4.3	1.3-4.7	1.4-5.2	1.7-6.8	1.7-7.7				
Indoor Airflow Rate	Cool (I/s)	162	177	188	203	305				
(Hi)	Heat (I/s)	175	192	192	215	323				
Indoor Fan Speeds			5 steps, quiet and automatic							
Energy Label/ Star	Cool	***	****	***	***	***				
Ratings	Heat	***	****	****	***	***				
Front Panel Colour		White	White	White	White	White				
Power Supply				1 phase, 220-240, 5	50Hz					
Power Input	Cool (kW)	0.45	0.54	0.91	1.25	1.32				
(Rated)	Heat (kW)	0.61	0.70	0.88	1.37	1.47				
E.E.R./C.O.P.	Cool/Heat	4.44/4.43	4.63/4.86	3.85/4.55	3.68/3.72	3.79/4.08				
A.E.E.R./A.C.O.P.	Cool/Heat	4.37/4.37	4.56/4.80	3.82/4.51	3.66/3.70	3.77/4.06				
Dimensions	Indoor (mm)	295x800x215	295x800x215	295x800x215	295x800x215	340x1050x248				
(HxWxD)	Outdoor (mm)	550x765x285	550x765x285	550x765x285	735x825x300	735x825x300				
387 1 1	Indoor (kg)	9	10	10	10	14				
Weight	Outdoor (kg)	31	34	34	46	46				
Compressor Type			I	Hermetically sealed sw	ing type					
Refrigerant Type		R410A	R410A	R410A	R410A	R410A				
Max Pipe Length	(m)	20	20	20	30	30				
Max Level Difference	(m)	15	15	15	20	20				
	Liquid (mm)	6.4	6.4	6.4	6.4	6.4				
Pipe Sizes	Gas (mm)	9.5	9.5	9.5	12.7	12.7				
Outdoor Operating	Cool (°CDB)	10 to 46	10 to 46	10 to 46	10 to 46	10 to 46				
Range (outdoor temp)	Heat (°CWB)	-15 to 18	-15 to 18	-15 to 18	-15 to 18	-15 to 18				
Indoor Sound Level	Cool (dBA)	38/22	40/22	42/23	44/32	46/32				
(H/SL)	Heat (dBA)	39/25	40/25	42/26	42/30	45/30				
Outdoor Sound	Cool (dBA)	46/43	47/43	49/44	47/44	47/44				
Level (H/SL)	Heat (dBA)	47/44	48/44	49/45	48/45	48/45				
Sound Power Level (H)	Outdoor (dBA)	61	62	63	62	62				



INDOOR UNIT		FTXS60LVMA	FTXS71LVMA	FTXS85LVMA	FTXS95LVMA		
OUTDOOR UNIT		RXS60LVMA	RXS71LVMA	RXS85LVMA	RXS95LVMA		
2.16	Cool (kW)	6.0	7.1	8.5	9.4		
Rated Capacity	Heat (kW)	7.0	8.0	9.0	10.5		
Conscitu Bongo	Cool (kW)	1.7-6.7	2.3-8.5	3.0-10.5	3.0-11.2		
Capacity Range	Heat (kW)	1.7-8.0	2.3-10.0	3.0-11.2	3.0-11.7		
ndoor Airflow Rate	Cool (I/s)	320	352	397	378		
(Hi)	Heat (I/s)	354	360	401	415		
ndoor Fan Speeds			352 397 378 360 401 415 5 steps, quiet and automatic ★★ ★★ ★★ ★★ White White White White 1 phase, 220-240, 50Hz 2.08 2.58 2.88 2.18 2.51 3.22 3.29/3.59 3.26/3.26 3.41/3.67 3.29/3.59 3.26/3.26 3.01 3.40/3.66 3.29/3.57 3.25/3.25 340x1050x248 340x1200x240 340x1200x240 325x300 770x900x320 990x940x320 14 17 18 71 80 82 Hermetically sealed swing type				
Energy Label/ Star	Cool	***	**	**	**		
Ratings	Heat	***	***	***	**		
Front Panel Colour		White	White	White	White		
Power Supply			1 pha	se, 220-240, 50Hz	3.0-11.7 378 415		
Dower Input (Pated)	Cool (kW)	1.69	2.08	2.58	2.88		
Power Input (Rated)	Heat (kW)	1.73	2.18	2.51	3.22		
E.E.R./C.O.P.	Cool/Heat	3.55/4.05	3.41/3.67	3.29/3.59	3.26/3.26		
A.E.E.R./A.C.O.P.	Cool/Heat	3.53/4.01	3.40/3.66	3.29/3.57	3.25/3.25		
Dimensions (HxWxD)	Indoor (mm)	340x1050x248	340x1050x248	340x1200x240	340x1200x240		
Dimensions (HXVVD)	Outdoor (mm)	735x825x300	770x900x320	990x940x320	990x940x320		
Weight	Indoor (kg)	14	14	17	18		
vveigitt	Outdoor (kg)	46	71	80	82		
Compressor Type			Hermetic	cally sealed swing type			
Refrigerant Type		R410A	R410A	R410A	R410A		
Max Pipe Length	(m)	30	30	30	30		
Max Level Difference	(m)	20	20	20	20		
D' 6'	Liquid (mm)	6.4	9.5	9.5	9.5		
Pipe Sizes	Gas (mm)	12.7	15.9	15.9	15.9		
Outdoor Operating	Cool (°CDB)	10 to 46	10 to 46	10 to 46	10 to 46		
Range (outdoor temp)	Heat (°CWB)	-15 to 18	-15 to 18	-15 to 18	-15 to 18		
Indoor Sound Level	Cool (dBA)	48/33	51/34	49/37	51/38		
(H/SL)	Heat (dBA)	48/30	49/32	49/35	50/35		
Outdoor Sound Level	Cool (dBA)	49/46	52/49	54/51	54/50		
(H/SL)	Heat (dBA)	49/46	53/49	55/51	55/51		
Sound Power Level (H)	Outdoor (dBA)	63	67	69	69		

★= 1 star ★= 1/2 star

WALL MOUNTED HYBRID INVERTER

Reverse Cycle and Cooling Only









63

61



63







FLOOR STANDING INVERTER Reverse Cycle

L-Series

INDOOR UNIT		FVXS25KV1A	FVXS35LV1A	FVXS50LVMA	FVXS60LVMA	FVXS71LVMA
OUTDOOR UNIT		RXS25LAVMA	RXS35LAVMA	RXS50LAVMA	RXS60LAVMA	RXS71LAVMA
2	Cool (kW)	2.5	3.5	5.0	6.0	7.1
Rated Capacity	Heat (kW)	3.3	4.4	5.8	7.0	7.65
	Cool (kW)	1.3-3.0	1.7-3.8	1.7-5.6	2.3-6.7	3.0-8.5
Capacity Range	Heat (kW)	1.3-4.5	1.7-5.0	1.7-8.1	2.3-9.0	3.0-10.0
Indoor Airflow	Cool (I/s)	136	142	260	289	273
Rate (Hi)	Heat (I/s)	146	157	285	285	317
Indoor Fan Speeds				5 steps, quiet and auto	omatic	'
Energy Label/ Star	Cool	***	***	***	***	**
Ratings	Heat	***	***	***	**	**
Front Panel Colour		White	White	White	White	White
Power Supply				1 phase, 220-240V, 5	50Hz	
Power Input	Cool (kW)	0.59	0.92	1.30	1.70	2.13
(Rated)	Heat (kW)	0.79	1.17	1.59	2.03	2.21
E.E.R./C.O.P.	Cool/Heat	4.17/4.22	3.80/3.78	3.85/3.65	3.53/3.45	3.33/3.46
A.E.E.R./A.C.O.P.	Cool/Heat	4.12/4.18	3.77/3.75	3.82/3.63	3.51/3.44	3.32/3.45
Dimensions	Indoor (mm)	600x700x210	600x700x210	770x850x290	770x850x290	770x850x290
(HxWxD)	Outdoor (mm)	550x765x285	735x825x300	735x825x300	770x900x320	990x940x320
Maight	Indoor (kg)	14	14	25	25	25
Weight	Outdoor (kg)	34	46	46	71	80
Compressor Type			ŀ	Hermetically sealed swir	ng type	
Refrigerant Type		R410A	R410A	R410A	R410A	R410A
Max Pipe Length	(m)	20	30	30	30	30
Max Level Difference	(m)	15	20	20	20	20
Pipe Sizes	Liquid (mm)	6.4	6.4	6.4	6.4	9.5
ripe sizes	Gas (mm)	9.5	12.7	12.7	12.7	15.9
Outdoor Operating	Cool (°CDB)	10 to 46	10 to 46	10 to 46	10 to 46	10 to 46
Range (outdoor temp)	Heat (°CWB)	-15 to 18	-15 to 18	-15 to 18	-15 to 18	-15 to 18
Indoor Sound Level	Cool (dBA)	38/23	39/24	45/32	47/33	46/33
(H/SL)	Heat (dBA)	38/23	39/24	45/32	45/33	47/34
Outdoor Sound	Cool (dBA)	46/43	47/44	47/44	49/46	52/49
Level (H/SL)	Heat (dBA)	47/44	48/45	48/45	49/46	54/50
EPA Sound Power Level	Outdoor (dBA)	61	62	62	63	66

 \bigstar = 1 star \bigstar = 1/2 star

Please refer to notes on page 16.

PA Sound Power Level

Outdoor (dBA)



DAIKIN'S INVERTER DIFFERENCE

Daikin inverter air conditioners are more powerful and more energy efficient than conventional, non-inverter models. Conventional air conditioners operate at a fixed speed, delivering a fixed amount of cooling and heating. A Daikin inverter has advanced technology that operates more intelligently. The principle is simple: inverters adjust the power to suit your actual requirements – no more, no less.

The inverter continuously adjusts its cooling and heating output in accordance with the temperature in the room. When the desired temperature is reached, inverter technology ensures it is constantly maintained – keeping you comfortable at the same time as running more efficiently.

HYBRID EXPLAINED

Daikin's Hybrid Split System combines technologies from both the inverter and traditional non inverter systems. Like a non inverter, the Hybrid Split System operates at its rated capacity and as the room temperature reaches the desired level, the system uses the intelligence of inverter technology to steadily maintain your desired temperature setting.

WORKING QUIETLY

Comfort is not only enjoying the desired temperature in a room or space, it is also a quiet, peaceful environment. Daikin's swing compressor reduces friction for smoother and guieter operation.


ENERGY STAR® NEW ZEALAND

Daikin New Zealand is an ENERGY STAR®

partner in New Zealand with a range of ENERGY STAR® qualified heat pumps. Only the most energy efficient heat pumps, in both heating and cooling modes, qualify for the ENERGY STAR® label.

For more information visit www.energywise.govt.nz





Like us, our Dealers are specialists. Their expertise ensures you get all the air conditioning help and advice you need.

A Daikin Specialist Dealer will devote time and effort to ensure you choose the right air conditioner for your individual needs.

This is critically important, having an air conditioner that is too small for the job means you'll be short on comfort; buying a model that's too big for your space could mean big energy bills. Your Daikin Specialist Dealer will recommend a size that's just right for you.

As well as great advice, your Daikin Specialist Dealer will give you one great price covering the cost of the air conditioner plus installation. Furthermore, when your air conditioner is up and running they'll give you a thorough demonstration to ensure you get maximum comfort from your investment.

You've also got the support of one of the world's leading air conditioning brands with a large service network on hand to help. Daikin has an established service department, including an in house call centre, spare parts division and technical support centre for all technical enquiries, ensuring prompt after sales support for all our customers.

4 1

DAIKIN Get it Right FIRST TIME

4 STEPS TO A SUCCESSFUL INSTALLATION

OVER 450 DAIKIN SPECIALIST DEALERS ACROSS AUSTRALIA AND NEW ZEALAND READY TO HELP YOU FIT THE RIGHT AIR CONDITIONING SOLUTION FOR YOUR HOME - BIG OR SMALL.

Trust a Daikin Specialist Dealer

Selecting a Daikin Specialist Dealer will help you obtain an efficient, reliable installation with the best possible service and advice for getting the right Split System.

Measure, Quote and Install

Your Daikin Specialist Dealer will come to your home to carefully evaluate your needs and will then provide you with a detailed cost estimate. Next is the installation stage. Here your Daikin Specialist Dealer is your assurance that the work will be performed cleanly, quickly and safely.

3 Daikin's 5 Year Warranty

The Daikin 5 year parts and labour warranty applies to Split Systems in this brochure, purchased and installed in Australia or New Zealand.



Maintenance

For your peace of mind, entrust the regular maintenance of your system to a Daikin Specialist Dealer - this way, you will optimise the performance and longevity of your unit.

NOTES:

- 1. The Rated Capacity, Power Input and Running Current are determined under conditions T1 (cooling) or H1 (heating) of AS/NZS 3823.1.1.
- 2. The cooling (or heating) output capacity will be reduced below the rated value as the outdoor temperature approaches the maximum (or minimum) outdoor temperature operating range limit.
- 3. Indoor unit sound levels are determined in an anechoic chamber at a distance of 1 metre from the front of the unit. They are normally higher during actual operation due to ambient conditions.
- 4. Inverter air conditioners do not have a current surge during start up. The compressor start current of an inverter air conditioner is typically lower than specified running current.
- 5. The specifications, designs and information in this brochure are subject to change without notice. Unit colours shown are as close as possible to actual unit colours. Colours depicted in this brochure may vary slightly.

AIR CONDITIONING MADE easy with DAIKIN

AIR CONDITIONING: WHAT TO LOOK FOR

NOW THAT YOU'VE READ THIS BROCHURE YOU SHOULD HAVE A BASIC UNDERSTANDING OF ALL THE BENEFITS OF A DAIKIN AIR CONDITIONER. HERE ARE SOME QUICK HINTS AND TIPS TO HELP YOU WITH YOUR DECISION AND ENSURE YOU GET THE RIGHT AIR CONDITIONER FOR YOUR NEEDS.



Get the right size air conditioner for your home - When you're buying an air conditioner, it's very important to seek expert advice. A Daikin Specialist Dealer is a great place to start. They will devote the time and effort to ensure you choose the right air conditioner for your individual needs.



Energy efficiency – Daikin's advanced and innovative technology ensures your air conditioner is one of the most energy efficient units available. A Daikin Specialist Dealer will ensure you choose the most energy efficient air conditioner for the size of your room or home.



Certified operation in extremes -

When climatic conditions are extreme, either at their coldest or at their hottest, that's when you need your air conditioner the most. So when it's really cold, you're really warm and when it's uncomfortably hot, you're comfortably cool. Inverter models are very reliable even when temperatures are extreme. A Daikin Air Conditioner is certified to operate when temperatures soar as high as 46°C (cooling) or fall as low as minus 15°C (heating).*



Professional installation – Daikin's Specialist Dealer network does it all, offering you one great price covering the cost of the air conditioner plus installation. Your Daikin Specialist Dealer will make sure whatever air conditioner you select is professionally installed so it works quietly and efficiently.



Noise level considerations - It's very important to consider the noise level of an air conditioner. Either inside or outside, noise level should be minimal.

> *Excludes models FTYN25K and FTYN35K which operates at minus 10°C (heating) *Excludes FTXR models which operates in up to 43°C (cooling) and minus 20°C (heating)



Assumptions

All representations made in Daikin marketing and promotional material are based on the assumptions that the correct equipment has been selected, appropriately sized and installed in accordance with Daikin's installation instructions and standard industry practises.

Quality Certifications

Daikin Industries Limited was the first air conditioning equipment manufacturer in Japan to receive ISO 9001 certification. All Daikin manufacturing facilities have been certified to ISO 9001 Quality Management System requirements. ISO 9001 is a certificate for quality assurance concerning 'design, development, manufacturing, installation and related service' of products manufactured at that factory.





Daikin Australia Pty Limited (ISO 9001)

QEC 23256 May 12, 2006 Sydney, Brisbane, Adelaide, Melbourne, Newcastle, Townsville, Perth, Auckland

Daikin Australia Pty Limited (ISO 14001) CEM 20437 October 27, 2006 Sydney, Brisbane, Adelaide, Melbourne,

Environmental Qualifications

Daikin Industries Limited has received ISO 14001 Environmental Certification for the Daikin production facilities listed below. ISO 14001 is an international standard specifying requirement for an environmental management system, enabling an organisation to formulate policy and objectives, taking into account legislative requirements and information about significant environmental impacts. It applies to those environmental aspects within the organisation's control and over which it can be expected to have an influence.

The certification relates only to the environmental management system and does not constitute any endorsement of the products shipped from the facility by the International Organisation for Standardisation.

Head Office / Tokyo Office Certificate number: EC02J0355 Certificate number: EC99J2044 Shiga Plant (Japan) Sakai Plant (Japan) Certificate number: JOA-E-80009 Daikin Industries Ltd (Thailand) Certificate number: JQA-E-90108 Yodogawa Plant (Japan) Certificate number: EC99J2057 Daikin Australia Pty. Ltd. Certificate number: CEM20437

Residential Air Conditioning Manufacturing Div (ISO 9001) JQA-0486 May 2, 1994 (Shiga Plant)

Commercial Air Conditioning and Refrigeration Manufacturing Div (ISO 9001) JMI0107 December 28, 1992 (Kanaoka Factory and Rinkai Factory at Sakai Plant)

Industrial System and Chiller **Products**

Manufacturing Div (ISO 9001) JQA-0495 May 16, 1994 (Yodogawa Plant and Kanaoka Factory and Kishiwada Factory)

Daikin Europe N.V (ISO 9001) Lloyd 928589.1 June 2, 1993

Daikin Industries (Thailand) Ltd JQA-1452 September 13, 2002 (ISO 9001)



www.daikin.com.au www.daikin.co.nz

ח	F	Δ	ı	F	R	•